From Principles to Strategies to Practice:

A Series on Online Course Design for Better Learning Experience

Using Miro to Enhance In-class Collaboration

26 Jan (Wed) 12:30 - 1:45pm via **zoom**



Donn Gonda CETL, HKU





session 1



Details and registration www.cetl.hku.hk/coursedesign22

AT THE END OF THIS WORKSHOP...

- Identify the affordances of using technology for collaboration
- Distinguish when best to use Miro
- Experience how to use Miro







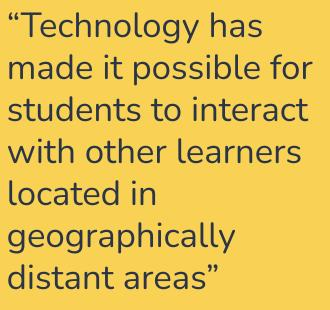
SOME REMINDERS...

- Don't sit on the fence...participate!
- I do not have all the answer... but collectively, we can find it.
- If you have any questions, raise
 your hand or post it in chat
















AFFORDANCES

Building Communities

Learners may experience difficulty with finding and learning about collaborators,

Monitoring and regulation

monitoring and regulating collaborative processes on their own is important

Communication

This is often not a problem in face-to-face collaboration, but become an obstacle when learners are distributed.

Engaging in co-construction

Processing collaborators' contribution is important.

Sharing resources

it is not always easy to share resources with one another. Especially when students are distributed..

Engaging in productive processes

Learner may collaborate, but their interaction may be unproductive







AFFORDANCES

Building Communities

Learners may experience difficulty with finding and learning about collaborators,

Monitoring and regulation

monitoring and regulating collaborative processes on their own is important

Communication

This is often not a problem in face-to-face collaboration, but become an obstacle when learners are distributed.

Engaging in co-construction

Processing collaborators' contribution is important.

Sharing resources

it is not always easy to share resources with one another. Especially when students are distributed..

Engaging in productive processes

Learner may collaborate, but their interaction may be unproductive

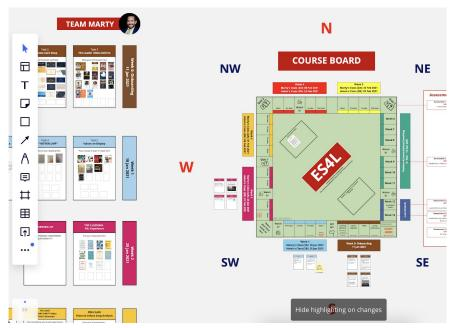






ENGAGING IN PRODUCTIVE PROCESSES

- Pre-organized input areas and message labels
- Message starters, sentence prompts, and question stems










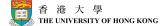
ENGAGING IN CO-CONSTRUCTION

- Tangible technologies and shared interfaces
- Joint workspaces (as well as or instead of private workspaces)



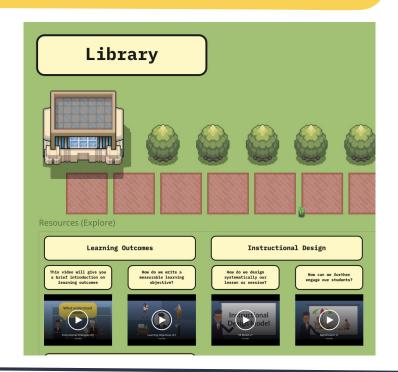






SHARING RESOURCES

- Communication technology, data repository, websites
- Digital concept map of partner's meta-knowledge
- Annotation tools

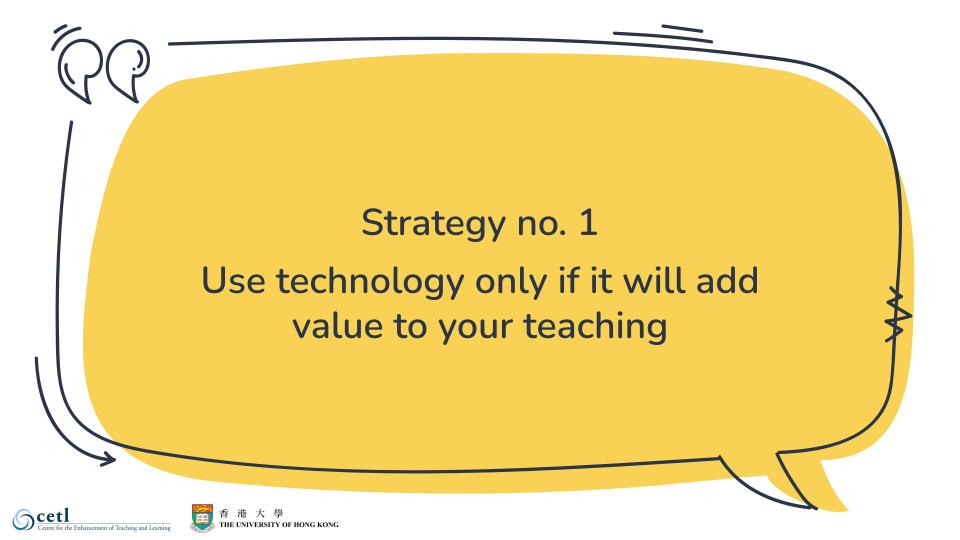












SCENARIO

Now that we are back in online teaching, how do you encourage participation from your students?







200M CHAT?







* IN 200M CHAT

Have you experience teaching in hybrid/ dual mode?



How are you feeling today?



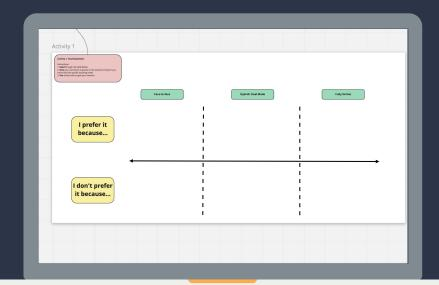
MENTIMETER?

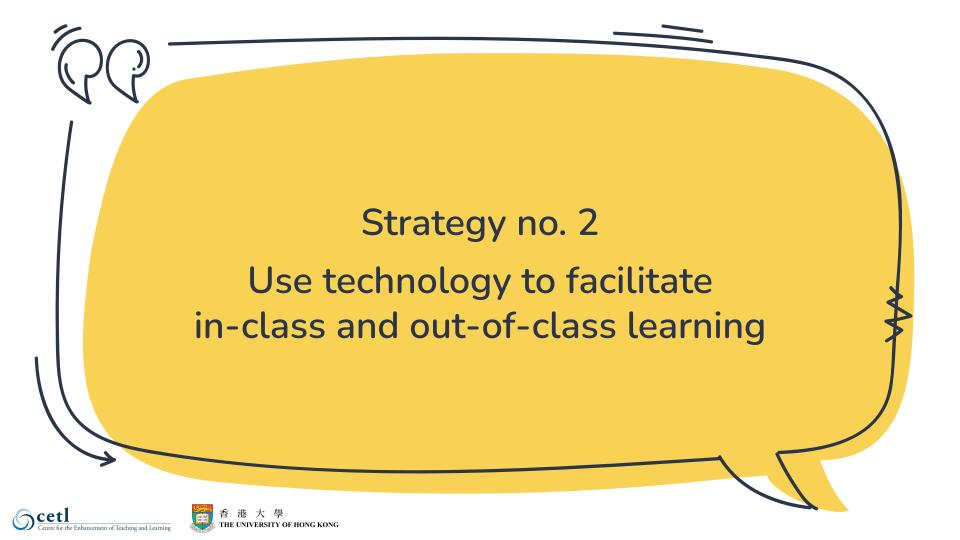




LET'S TRY MIRO

How's your 2020-2022 teaching so far?





SCENARIO

Now that we are back in online teaching, how can we create course materials that can be flexible for online and F2F?







MIRO FOR GROUP WORK...

How can we leverage on a digital whiteboard



AFFORDANCES

Building Communities

Learners may experience difficulty with finding and learning about collaborators,

Monitoring and regulation

monitoring and regulating collaborative processes on their own is important

Communication

This is often not a problem in face-to-face collaboration, but become an obstacle when learners are distributed.

Engaging in co-construction

Processing collaborators' contribution is important.

Sharing resources

it is not always easy to share resources with one another. Especially when students are distributed..

Engaging in productive processes

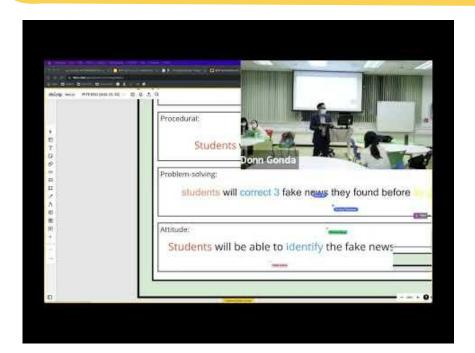
Learner may collaborate, but their interaction may be unproductive





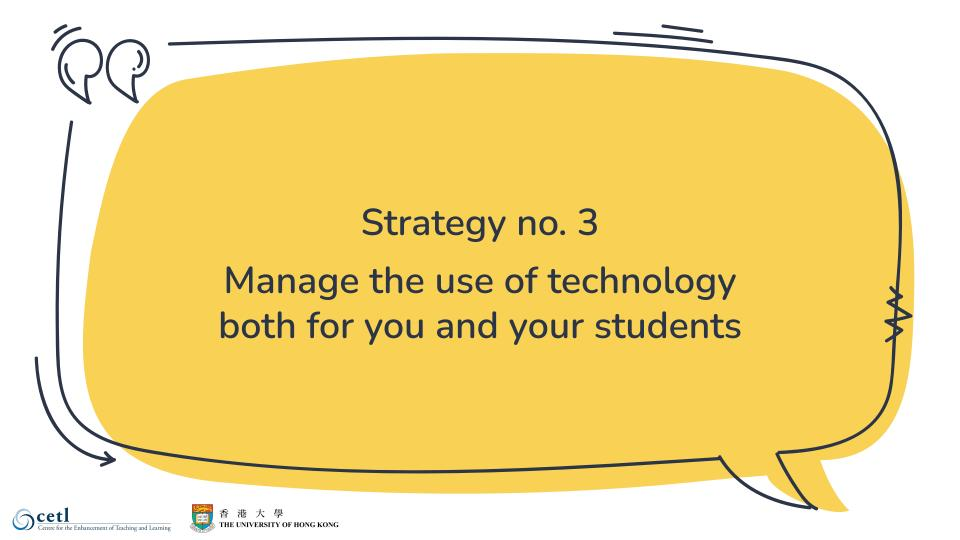


MIRO IS LIKE YOUR WHITEBOARD, BUT DIGITAL









COMMON COLLABORATION TOOLS

	Text	Video	Feedback
Google Docs		as a hyperlink	mostly text
PowerPoint (Cloud)	limited		mostly text
Discussion Forum (Moodle)			both text and multimedia






OTHER COLLABORATION TOOLS LIKE MIRO



Mural



Concept board



Lucid spark

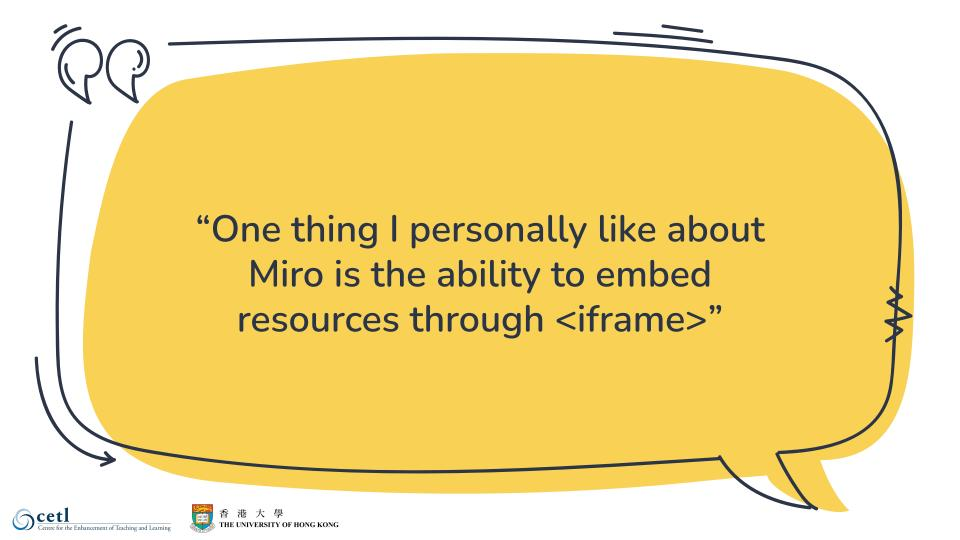


Aww boards









FEEDBACK AND SURVEY

You can embed surveys in Miro for private peer feedback



THANKS!

Any questions?

You can find me at:

dgonda@hku.hk







